

ANNUAL REPORT 2021 - 2022

Unleashing



Potential















Table of Contents

- **3** Message From the Chairperson & CEO
- **5** 2021-2022 Year at a Glance
- **6** Our Impact
- **8** Fast Facts
- **9** Puppy Program
- **10** Our Supporters
- **11** Financials

Lions Foundation of Canada Dog Guides

152 Wilson St. Oakville, Ontario L6K 0G6

Phone: 905-842-2891 1-800-768-3030 **Breslau:** 519-648-37801-888-624-5291

TTY: 905-842-1585 **Fax:** 905-842-3373

Email: info@dogguides.com

www.dogguides.com www.chiens-guides.com





Charitable Numbers:

Lions Foundation of Canada of Dog Guides 13024 5129 RR0001

Our mission:

To empower Canadians with disabilities to navigate their world with confidence and independence by providing Dog Guides at no cost to them and supporting each pair in their journey together.





Message From the Chairperson & CEO

Our Dog Guides have the potential to do amazing things. From the moment they are born into our breeding program, to being fostered by caring volunteers, to training with our instructors, our Dog Guides are on a journey to unleash their potential. And when matched with their client, that partnership enables a Canadian living with a disability to unleash their own potential, living their life on their terms with a Dog Guide at their side!

Increasing mobility, independence, safety, self-confidence

The second half of 2021 continued to see us operating with modified schedules and COVID protocols, however 2022 marked the return to something that more resembled normal. It meant we were able to get back to what we do best and what we love, matching our brilliant dogs with our clients.

"Having Wembley gives me a whole new outlook and confidence. I know he will get me safely where I need to go, rather than always having to rely on my husband or friends. Wembley not only stops me from running into physical barriers, but emotional barriers too." – Sue & Canine Vision Dog Guide Wembley – Bright's Grove, Ontario

This year we continued to unleash our potential, making solid strides in implementing the second year of our five strategic plan:

1) Serve More Canadians with Disabilities

- By spring 2022 we carefully resumed in-person classes creating a positive boost to morale
- The number of graduating teams more than doubled, from 35 matches in 2020-2021, to 74 graduates in 2021-2022

2) Provide a First-Rate Client Experience

- We moved closer to finalizing the plans and approvals for our new building, now targeted for a 2025 opening. This brand new state-of-the-art facility will allow us to graduate more dogs and serve more clients
- We expanded our Client Services team, introducing a Client Services Manager role, and hiring a graduate from our CVC program who brings first-hand knowledge and perspective as a client

3) Engage More People to Support our Mission

- We met with thousands of Lions at the Lions International Convention in Montreal
- We hosted the District Governors Elect (DGE) weekend at our Oakville and Breslau facilities
- The Pet Valu Walk for Dog Guides was held in person in 200+ communities across Canada
- Countless events such as golf tournaments, the Ride for Dog Guides and more raised funds and awareness

4) Build our Organizational Capacity

We made a significant investment in technology that will enable us to work with increased efficiency, provide more meaningful care to our donors, clients, volunteers, and our dogs, and chart our future based on accurate and up to date information

5) Optimize Canine Well Being

An Early Training Unit (ETU) will now provide transitional training between fostering and individual program training

As Chair and a Dog Guide client, Mel understands the impact a Dog Guide can make.

"When I received my trusted Dog Guide Warden, my world opened up to new possibilities and adventures. If Warden is by my side, my family does not have to worry about me. Dog Guides are provided for free, thanks to the generosity of donors and sponsors, however the cost to raise, train and match a service dog is \$35,000. I was happy to be able to get out to promote the foundation through walk fundraisers and speaking engagements again this year. Thank you to everyone for their support."

Whether you are a veteran volunteer or Lion, a regular or first-time donor, or a new or long-time sponsor or foster, your support makes all the difference. It starts with our foster families who care for our puppies, socializing and preparing them to make an impact in someone's life. Thank you to our sponsors who generously donate to ensure we can provide these dogs at no cost. To our many volunteers working tirelessly behind the scenes, you followed changing protocols knowing that the health of our clients and dogs was paramount. And thank you to our donors – each gift counts, ensuring these matches are possible.

Thanks to our incredible network of supporters, we are ultimately able to unleash both a dog's and a client's potential, leading the way to a more accessible world for us all.



Mel Foat Chairperson of the Board



Beverly CrandellChief Executive Officer

2021-2022 Year at a Glance

Together, we are transforming the way people live by creating exceptional partnerships between people and Dog Guides.

200+ Pet Valu Walks raising \$1+ million







215 foster families



155 active sitters



85 dogs in training



Our Impact

Lions Foundation of Canada Dog Guides is the only school in the world that trains and matches Dog Guides in 7 distinct programs. The impact our Dog Guides make is truly profound. Mobility and independence, comfort and compassion, safety and security, opportunity and development. Who better to tell this story, than the clients and families across Canada who have been matched with a Dog Guide. Watch our new video made possible by the generosity of an anonymous donor: www.dogguides.com.

"I have been profoundly deaf since birth. I am more relaxed at home with Olive. She will alert me to any important sounds. I'm also less likely to burn any baking, as Olive will alert me when the timer goes off! Olive accompanies me to work in an elementary school. She provides a good example of accessibility for everyone, especially for the students I work with, who are also deaf, allowing them to see a service dog in action."

- Meaghan & Hearing Dog Guide Olive - Ottawa, ON



"I have so much more independence with Nikana because I'm not scared of dropping items outside of my house. Nikana and I triumph every day! She continues to impress me. Lions Foundation of Canada Dog Guides has helped more than they ever will know, giving me independence and pure joy." - Rick & Service Dog Guide Nikana - Nanaimo, BC



"Parka has been a wonderful addition to the family. She's given back my independence and mobility. I don't have to use a white cane anymore." - Mike & Canine Vision Dog Guide Parka -Hamilton, ON






"Bonnie has had a huge impact on my life. Before receiving her, I was always anxious to go out because I was scared to have lows. Now, I know that Bonnie will alert me before I start to be dizzy and will stay focused until I feel better. Living with a chronic illness is certainly not easy, but I am so grateful to have a partner to fight with me every day. For the first time in my life, I can live like everyone else, and I feel safer than ever." - Camille & Diabetic Alert Dog Guide Bonnie - Montreal, QC



"Words can't express the impact of having a Dog Guide. We are just starting our journey with Tumnus and already I can see Braydon having so much more confidence to be independent. I can't wait till they go to school together and to see how far they'll go!" - Braydon & Autisim Assistance Dog Guide Tumnus - Winnipeg, MB



"Kino works with the Sex Crimes squad and reassures victims who have to go through the legal process, which can be very scary and intimidating. Kino is a great tool for facilitating communication with children in particular." - Roberto & Facility Support Dog Guide Kino - Laval, QC (Service de Police de Laval)



Park, AB

"Ross makes me feel more confident. I was scared going to places, but with Ross I feel safe all the time. My seizures are usually during the night or early in the morning, but with Ross by my side he has been alerting my parents about my seizures. One night everyone was sleeping when I had a seizure. Ross was sleeping too next to me, he alerted and didn't stop barking until I was okay. After my seizure Ross and I stayed awake hugging each other until my headache stopped and we both fell asleep." - Isabella & Seizure Response Dog Guide Ross - Sherwood

Fast Facts

It takes a village to keep our operations running, from raising and caring for our dogs, to client care, training, graduation and follow-up.

\$35,000 The cost to raise, train and match one Dog Guide

\$0 Cost to the recipient for their Dog Guide

7 Programs – We are the only school that does this

250 The # of dogs we will be able to graduate in our new school (starting in 2025)

142 Events held to raise funds for Dog Guides in 2021-22





"Pet Valu is a long-time supporter and national charitable sponsor of Dog Guides through our Companions for Change program, providing over \$2.6 million in support since 2015. We proudly sponsor the annual Pet Valu Walk for Dog Guides across Canada and the Dog Guides' feeding program, providing our proprietary food Performatrin® and Performatrin Ultra® to more than 300 foster puppies and dogs in training every year. Dog Guides does outstanding work and makes such an impact to so many Canadians. We look forward to continuing our support and helping Dog Guides continue to fulfill its mission for years to come." Tanbir Grover, Chief Marketing and Digital Officer, Pet Valu.

Puppy Program

236 puppies born in 2021-22



Average birth weight: 402 grams




1,422 vet visits



"Fostering has become such a large part of my life. It brings a sense of accomplishment and pride watching your foster pup learn and grow. It is the most incredible feeling seeing a fully trained Dog Guide work with their partner. I like to tune in to the graduations whenever possible (and tear up every time). The bond between a working pair is beautiful. "

- Sara Feehan, has fostered 3 puppies so far

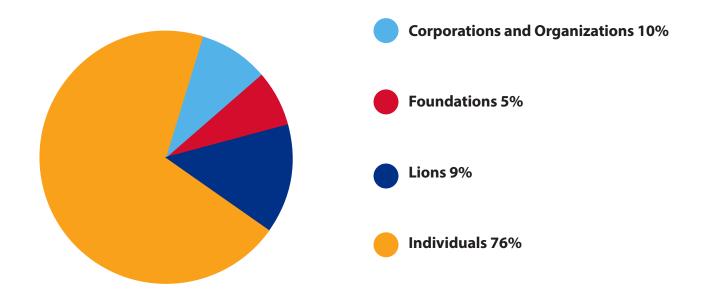
Busiest Month: January 2022 - 44 puppies born!



Our supporters

It costs \$35,000 to breed, raise, train and match each Dog Guide. These Dog Guides are provided at no cost to eligible Canadians from coast to coast. The Foundation receives no government funding, relying on the support of Lions Clubs and the generosity of donors to be able to provide Canadians living with disabilities a Dog Guide at no cost and supporting them in their journey together.

Source of donations



"Every story I hear from a graduate about how a Dog Guide has made their life better inspires me to continue fostering and to support the Foundation in every way I can. Hearing those stories and experiencing the graduations are truly the fuel that keeps me going and doing everything I can to make the magic happen." – Lion Nancy Chiasson, Mosborough Busy Busy Lions Club, Incoming Ontario Director.





Financials

Statements of Operations and Net Assets

		General		Dog Guide Endowment		Stevenson Fellowship		Capital Fund		Total		
Year ended June 30		2022		2022		2022		2022		2022		2021
Revenues					_				_			
Donations Life Manufacture	\$	5,808,815	\$	350,500	\$	71,924	\$	502,528	\$	6,733,767	\$	4,799,547
Life Memberships		15,150								15,150		12,600
Fellowships		8,900								8,900		6,500
Grants		337,968		(405,000)		(75.040)				337,968		437,525
Investment Income (loss)		(62,699)		(135,898)		(75,943)				(274,540)		2,198,629
Other Income		118,404								118,404		112,438
Fundraisers		1,211,372								1,211,372		1,003,583
Gift Shop		9,466 7,447,376		214,602		(4,019)		502,528		9,466		1,211
Expenditures		1,441,316		214,002		(4,019)		302,320		8,160,487		8,572,033
Administration		669,776								669,776		491,410
Amortization		202,140								202,140		225,180
Fundraising								114,337		797,048		
General		682,711		77,629		47 106		114,337				464,891
		432,135		11,029		47,106				556,870		526,940
Marketing Program Costs:		511,862								511,862		175,691
Assessment & Follow-Up		22 250								22 250		2 577
General		32,358								32,358 295,016		3,577
Salaries & Benefits		295,016 3,000,605								3,000,605		287,743
Student		115,540								115,540		2,374,548 29,611
Veterinary		286,627								286,627		326,078
Property		694,377								694,377		614,522
Topolty		6,923,147		77,629		47,106		114.337		7,162,219		5,520,191
		0,020,147		77,023		47,100		114,007		7,102,210		0,020,101
Excess of revenues over expenditures			_			<i>(</i> =4,4==)					_	
(expenditures over revenues)	\$	524,229	\$	136,973	\$	(51,125)	\$	388,191		998,268	\$	3,051,842
Interfund transfers		3,758,897		(3,877,355)		118,458				27 450 522		24 000 604
Net Assets Beginning of Year Net Assets End of Year	\$	18,157,042 22,440,168	\$	5,606,327	\$	3,387,154 3,454,487	\$	388,191	\$	27,150,523	\$	24,098,681 27,150,523
Net Assets Lift of Teal	ð	22,440,100	Ф	1,865,945	Ф	3,434,467	Ф	300,191	Þ	28,148,791	Ф	27,150,523
Statement of Financial Position		General		Dog Guide Endowment		Stevenson ellowship		Capital Fund		То	tal	
Statement of Financial Position As at June 30		General		•				-		To 2022	tal	2021
As at June 30 Assets		2022		indowment	F	ellowship		Fund		2022		
As at June 30 Assets Current - Cash	\$			indowment		ellowship		Fund	\$	2022 725,138		564,190
As at June 30 Assets Current - Cash Current - Other		2022 669,984 247,650		Endowment 2022	F	2022 55,154		Fund 2022	\$	2022		
As at June 30 Assets Current - Cash		2022 669,984 247,650 8,134,702		2022 (6,617,266)	F	2022 55,154 (1,162,208)		Fund 2022 (355,228)	\$	2022 725,138 247,650		564,190 155,979 -
As at June 30 Assets Current - Cash Current - Other		2022 669,984 247,650		Endowment 2022	F	2022 55,154		Fund 2022	\$	2022 725,138		564,190
As at June 30 Assets Current - Cash Current - Other Interfund Receivables		669,984 247,650 8,134,702 9,052,336		2022 (6,617,266) (6,617,266)	F	55,154 (1,162,208) (1,107,054)		Fund 2022 (355,228)	\$	725,138 247,650 - 972,788		564,190 155,979 - 720,169
As at June 30 Assets Current - Cash Current - Other Interfund Receivables Long-Term Investments		2022 669,984 247,650 8,134,702 9,052,336 2,535,857		2022 (6,617,266)	F	2022 55,154 (1,162,208)		Fund 2022 (355,228) (355,228)	\$	2022 725,138 247,650 - 972,788 15,580,609		564,190 155,979 - 720,169 15,655,243
As at June 30 Assets Current - Cash Current - Other Interfund Receivables		669,984 247,650 8,134,702 9,052,336		(6,617,266) (6,617,266) (8,483,211	F	55,154 (1,162,208) (1,107,054) 4,561,541		Fund 2022 (355,228) (355,228) 950,310	\$	725,138 247,650 - 972,788 15,580,609 12,466,252		564,190 155,979 - 720,169
As at June 30 Assets Current - Cash Current - Other Interfund Receivables Long-Term Investments		2022 669,984 247,650 8,134,702 9,052,336 2,535,857 11,515,942		2022 (6,617,266) (6,617,266)	F	55,154 (1,162,208) (1,107,054)		Fund 2022 (355,228) (355,228)	\$	2022 725,138 247,650 - 972,788 15,580,609		564,190 155,979 - 720,169 15,655,243 11,191,587
As at June 30 Assets Current - Cash Current - Other Interfund Receivables Long-Term Investments		2022 669,984 247,650 8,134,702 9,052,336 2,535,857 11,515,942		(6,617,266) (6,617,266) (8,483,211	F	55,154 (1,162,208) (1,107,054) 4,561,541		Fund 2022 (355,228) (355,228) 950,310	\$	725,138 247,650 - 972,788 15,580,609 12,466,252		564,190 155,979 - 720,169 15,655,243 11,191,587
As at June 30 Assets Current - Cash Current - Other Interfund Receivables Long-Term Investments Capital Assets		2022 669,984 247,650 8,134,702 9,052,336 2,535,857 11,515,942 23,104,135		(6,617,266) (6,617,266) (8,483,211	F	55,154 (1,162,208) (1,107,054) 4,561,541		Fund 2022 (355,228) (355,228) 950,310 595,082	\$	725,138 247,650 - 972,788 15,580,609 12,466,252 29,019,649		564,190 155,979 - 720,169 15,655,243 11,191,587 27,566,999
As at June 30 Assets Current - Cash Current - Other Interfund Receivables Long-Term Investments Capital Assets Liabilities		2022 669,984 247,650 8,134,702 9,052,336 2,535,857 11,515,942		(6,617,266) (6,617,266) (8,483,211	F	55,154 (1,162,208) (1,107,054) 4,561,541		Fund 2022 (355,228) (355,228) 950,310	\$	725,138 247,650 - 972,788 15,580,609 12,466,252		564,190 155,979 - 720,169 15,655,243 11,191,587
As at June 30 Assets Current - Cash Current - Other Interfund Receivables Long-Term Investments Capital Assets Liabilities		2022 669,984 247,650 8,134,702 9,052,336 2,535,857 11,515,942 23,104,135		(6,617,266) (6,617,266) (6,617,266) 8,483,211 1,865,945	F	2022 55,154 (1,162,208) (1,107,054) 4,561,541 3,454,487		(355,228) (355,228) (355,228) 950,310 595,082	\$	2022 725,138 247,650 - 972,788 15,580,609 12,466,252 29,019,649 870,858		564,190 155,979 - 720,169 15,655,243 11,191,587 27,566,999
As at June 30 Assets Current - Cash Current - Other Interfund Receivables Long-Term Investments Capital Assets Liabilities		2022 669,984 247,650 8,134,702 9,052,336 2,535,857 11,515,942 23,104,135		(6,617,266) (6,617,266) (6,617,266) 8,483,211 1,865,945	F	2022 55,154 (1,162,208) (1,107,054) 4,561,541 3,454,487		(355,228) (355,228) (355,228) 950,310 595,082	\$	2022 725,138 247,650 - 972,788 15,580,609 12,466,252 29,019,649 870,858		564,190 155,979 - 720,169 15,655,243 11,191,587 27,566,999
As at June 30 Assets Current - Cash Current - Other Interfund Receivables Long-Term Investments Capital Assets Liabilities Current - Other		2022 669,984 247,650 8,134,702 9,052,336 2,535,857 11,515,942 23,104,135		(6,617,266) (6,617,266) (6,617,266) 8,483,211 1,865,945	F	2022 55,154 (1,162,208) (1,107,054) 4,561,541 3,454,487		(355,228) (355,228) (355,228) 950,310 595,082	\$	2022 725,138 247,650 - 972,788 15,580,609 12,466,252 29,019,649 870,858		564,190 155,979 - 720,169 15,655,243 11,191,587 27,566,999
As at June 30 Assets Current - Cash Current - Other Interfund Receivables Long-Term Investments Capital Assets Liabilities Current - Other		2022 669,984 247,650 8,134,702 9,052,336 2,535,857 11,515,942 23,104,135 663,967 663,967		(6,617,266) (6,617,266) (6,617,266) 8,483,211 1,865,945	F	2022 55,154 (1,162,208) (1,107,054) 4,561,541 3,454,487		(355,228) (355,228) (355,228) 950,310 595,082	\$	2022 725,138 247,650 - 972,788 15,580,609 12,466,252 29,019,649 870,858 870,858		564,190 155,979 - 720,169 15,655,243 11,191,587 27,566,999
As at June 30 Assets Current - Cash Current - Other Interfund Receivables Long-Term Investments Capital Assets Liabilities Current - Other Net Assets Building Construction Reserve		2022 669,984 247,650 8,134,702 9,052,336 2,535,857 11,515,942 23,104,135 663,967 663,967		(6,617,266) (6,617,266) (6,617,266) 8,483,211 1,865,945	F	2022 55,154 (1,162,208) (1,107,054) 4,561,541 3,454,487		(355,228) (355,228) (355,228) 950,310 595,082	\$	725,138 247,650 - 972,788 15,580,609 12,466,252 29,019,649 870,858 870,858		564,190 155,979 - 720,169 15,655,243 11,191,587 27,566,999
As at June 30 Assets Current - Cash Current - Other Interfund Receivables Long-Term Investments Capital Assets Liabilities Current - Other Net Assets Building Construction Reserve Operating Reserve		2022 669,984 247,650 8,134,702 9,052,336 2,535,857 11,515,942 23,104,135 663,967 663,967		(6,617,266) (6,617,266) (6,617,266) 8,483,211 1,865,945	F	2022 55,154 (1,162,208) (1,107,054) 4,561,541 3,454,487		(355,228) (355,228) (355,228) 950,310 595,082	\$	725,138 247,650 - 972,788 15,580,609 12,466,252 29,019,649 870,858 870,858 12,089,619 6,626,422		564,190 155,979 - 720,169 15,655,243 11,191,587 27,566,999
As at June 30 Assets Current - Cash Current - Other Interfund Receivables Long-Term Investments Capital Assets Liabilities Current - Other Net Assets Building Construction Reserve Operating Reserve Capital asset reserve		2022 669,984 247,650 8,134,702 9,052,336 2,535,857 11,515,942 23,104,135 663,967 663,967 12,089,619 6,626,422 1,615,457		(6,617,266) (6,617,266) (6,617,266) 8,483,211 1,865,945	F	2022 55,154 (1,162,208) (1,107,054) 4,561,541 3,454,487		(355,228) (355,228) (355,228) 950,310 595,082	\$	2022 725,138 247,650 - 972,788 15,580,609 12,466,252 29,019,649 870,858 870,858 870,858 12,089,619 6,626,422 1,615,457		564,190 155,979 - 720,169 15,655,243 11,191,587 27,566,999
As at June 30 Assets Current - Cash Current - Other Interfund Receivables Long-Term Investments Capital Assets Liabilities Current - Other Net Assets Building Construction Reserve Operating Reserve Capital asset reserve Opportunity reserve		2022 669,984 247,650 8,134,702 9,052,336 2,535,857 11,515,942 23,104,135 663,967 663,967 12,089,619 6,626,422 1,615,457		(6,617,266) (6,617,266) (6,617,266) 8,483,211 1,865,945	F	2022 55,154 (1,162,208) (1,107,054) 4,561,541 3,454,487		Fund 2022 (355,228) (355,228) 950,310 595,082 206,891 206,891	\$	2022 725,138 247,650 - 972,788 15,580,609 12,466,252 29,019,649 870,858 870,858 12,089,619 6,626,422 1,615,457 350,000		564,190 155,979 - 720,169 15,655,243 11,191,587 27,566,999 416,476 - - - -
As at June 30 Assets Current - Cash Current - Other Interfund Receivables Long-Term Investments Capital Assets Liabilities Current - Other Net Assets Building Construction Reserve Operating Reserve Capital asset reserve Opportunity reserve Externally Restricted		2022 669,984 247,650 8,134,702 9,052,336 2,535,857 11,515,942 23,104,135 663,967 663,967 12,089,619 6,626,422 1,615,457 350,000		(6,617,266) (6,617,266) (6,617,266) 8,483,211 1,865,945	F	2022 55,154 (1,162,208) (1,107,054) 4,561,541 3,454,487		Fund 2022 (355,228) (355,228) 950,310 595,082 206,891 206,891	\$	725,138 247,650 - 972,788 15,580,609 12,466,252 29,019,649 870,858 870,858 12,089,619 6,626,422 1,615,457 350,000 5,708,623		564,190 155,979 - 720,169 15,655,243 11,191,587 27,566,999 416,476 416,476

Financial Statements have been audited by Glenn Graydon Wright LLP, Chartered Professional Accountants and are available at www.dogguides.com or upon request.











Unleashing Potential



Lions Foundation of Canada Dog Guides is an accredited member of the following organizations







Lions Foundation of Canada Dog Guides is a member of





